CHAPTER 3

BASIC PARAGRAPH STRUCTURE

OBJECTIVES

To write academic texts, you need to master certain skills.

In this chapter, you will learn to:

- Identify and write topic sentences
- Write supporting sentences to explain or prove the topic sentence
- Identify and write concluding sentences
- Use adjectives and adverbs in sentences and paragraphs
- Use detailed outlines to structure paragraphs
- Write, revise, and edit an academic paragraph about a hobby or sport



What are the benefits of leisure activities?

INTRODUCTION

In Chapter 2, you learned about narrative paragraphs. Chapter 3 shows how to develop a topic by focusing on one main idea. In an academic paragraph, writers use a common style of organization. They write a general statement to express their main idea about a topic. They follow their topic sentence with supporting information. Then they conclude their paragraph with another general statement. At the end of Chapter 3, you will write a paragraph with this basic structure.

ANALYZING THE MODEL

The writing model discusses the advantages of leisure time.

Read the model. Then answer the questions.

Writing Model

Take a Break!

· · · 1 · · · 1 · · · 1 · · · 2 · · · 1 · · · 3 · · · 1 · · · 4 · · · 1 · · · 5 · · · 1 · · · 6 / · ·

1 In today's busy world, it is easy to forget about the importance of taking time off. 2 Whether it lasts for a couple of hours or a few days, leisure time has specific benefits. 3 First of all, relaxation reduces stress that can lead to serious health problems. 4 For example, some people spend a restful day watching movies or reading. 5 Others play sports. 6 Whatever the activity, they begin to feel physically and emotionally stronger. 7 The next benefit is creativity. 8 Individuals with hobbies such as photography, travel, and music develop new talents and get ideas that they can use at school or in the office. 9 Finally, interests outside of work can lead to a positive attitude. 10 For instance, when volunteers help children learn to read, they feel wonderful about what they have achieved. 11 Then they feel like working harder when they return to their regular responsibilities. 12 All in all, leisure time helps people stay healthy and has the additional benefit of allowing them to work more industriously and productively.

Questions about the Model

- 1. Look at the title. What is the topic of the paragraph?
- 2. Look at the second sentence. What does it say about the topic?
- **3.** Now look at the last sentence. Does it summarize the main points or restate the topic sentence in different words?

Noticing Vocabulary: Adjectives

Adjectives add color and detail to your writing. Notice the boldface words in this excerpt from the writing model. They are all adjectives.

In today's **busy** world, it is **easy** to forget about the importance of taking time off. Whether it lasts for a couple of hours or a few days, leisure time has **specific** benefits. First of all, relaxation reduces stress that can lead to **serious** health problems. For example, some people spend a **restful** day watching movies or reading.

In some cases, you will recognize adjectives by their endings, or suffixes. For example, the endings *-al*, *-able*, *-ful*, *-ic*, *-ive*, *-less*, *-ous*, and *-y* often indicate that the word is an adjective.

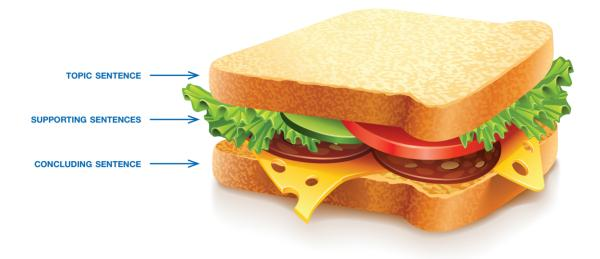
PRACTICE 1 Identifying and Forming Adjectives

- Work with a partner. Underline five more adjectives in Sentences 9–12 of the writing model. Circle any word endings that helped you identify the word as an adjective. Use your dictionary as needed.
- B Work with a partner. Make the words adjectives. Use your dictionary to check the correct form and spelling. In some cases, there may be more than one possible correct answer.

1. achieve	achievable
2. benefit	
3. create	
4. energize	
5. function	
6. help	
7. produce	
8. read	
9. study	
10. stress	

ORGANIZATION

A paragraph is like a sandwich. The topic sentence and concluding sentence are the two pieces of "bread" enclosing the "meat"—the supporting sentences.

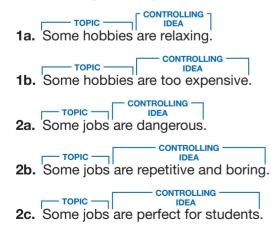


The topic sentence presents the main idea of the paragraph. The supporting sentences give information to explain or prove the main idea. The concluding sentence summarizes the main idea or restates the topic sentence in different words.

THE TOPIC SENTENCE

The topic sentence is the most important sentence in a paragraph. It has two parts: a **topic** and a **controlling idea**. The topic names the subject of the paragraph. In the writing model on page 52, the topic is *leisure time*. The controlling idea tells the main idea about the topic. It is called the controlling idea because it controls, or limits, the topic to a very specific idea. In the model, the controlling idea is that leisure time is beneficial.

Here are examples of topic sentences with the same topic but different controlling ideas:



PRACTICE 2 Predicting Content from the Controlling Idea

Work with a partner, a small group, or the whole class. For each topic sentence, discuss the type of supporting information a paragraph on the topic might contain.

- 1. Some jobs are dangerous.
- 2. Some jobs are repetitive and boring.
- 3. Some jobs are perfect for students.

Position of the Topic Sentence

The topic sentence is usually the first or second sentence in a paragraph. Experienced writers sometimes put topic sentences at the end, but the best place is usually at the beginning. A topic sentence at the beginning of a paragraph gives readers an idea of what they will be reading. This helps them understand the paragraph more easily.

Not Too General, Not Too Specific

A topic sentence is neither too general nor too specific.

TOO GENERAL A job is part of life.

This is too general because there is no specific controlling idea. The reader has no idea what the paragraph will say about jobs except that people have them.

TOO SPECIFIC An increasing number of people in the United States work 50 hours a week.

This is too specific. It gives a detail that should come later in the paragraph.

GOOD The number of hours that Americans work each week has changed in the past 30 years.

This is a good topic sentence because it gives the reader a hint that the paragraph will discuss changes to the number of hours that Americans work. A good topic sentence tells something about the contents of the paragraph but does not give the details.

PRACTICE 3

Identifying Good Topic Sentences

Check (✓) the good topic sentences. What is wrong with the others? Write *Too specific* or *Too general*.

- **Too specific 1.** It is estimated that leisure travelers spend more than \$500 billion in the United States.
 - **2.** Research shows that there are three main purposes for leisure travel.
 - **3.** Digital cameras have several advantages over film cameras.
 - **4.** Digital cameras are a common form of technology these days.
 - **5.** Digital photos are composed of small squares, just like a tiled kitchen floor or bathroom wall.

(continued on next page)

- **6.** Learning the meanings of the abbreviations used in text messaging is like learning a new language.
 - **7.** BRB, BTW, CU, and F2F are abbreviations.
- **8.** Smart phones can perform a variety of useful functions.
- **9.** Consider these four factors when buying your next phone.
- **10.** Cats have certain characteristics that make them good family pets.
- **11.** Animal shelters take care of homeless dogs and cats.
 - **12.** It is a good idea to volunteer at an animal shelter.
- B Read each paragraph. Circle the best topic sentence in the list. Then write it on the line.

PARAGRAPH 1

Mountain Climbing

There are three main types of mountain climbing.

Trail climbing is the easiest. Climbers just walk along trails to the top of a mountain. The trails are not very steep, and the mountains are small. The second type, rock climbing, takes place on steeper slopes and bigger mountains. Climbers generally have to use special equipment such as climbing shoes, ropes, and metal nails called pitons. The third type is ice climbing. Ice climbing takes place only on very high mountains and requires a lot of special equipment. Equipment used in ice climbing includes ice axes and crampons, which are spikes attached to a climber's boots for walking on ice and hard snow. In short, mountain climbing can range from an easy walk to a challenging trek.

- (a.) There are three main types of mountain climbing.
- b. Mountain climbing requires special skills and equipment.
- **c.** The sport of mountain climbing is practiced worldwide.
- d. Mountain climbing is one of the most difficult sports.

PARAGRAPH 2

Regional Foods in the United States

For example, Kansas City, in the very center of the United States, is known for its beef, and Kansas City barbecue is everyone's favorite way to enjoy it. In Boston, people love baked beans. In the Southwest, chili, a stew made of meat, beans, tomatoes, and hot peppers, is the regional dish. Wisconsin, a state with many dairy farms, is famous for its cheese. Go to Maryland and Virginia for crab cakes, which are fried crab and breadcrumb patties. In the Northeast, try clam chowder, a rich clam, potato, and onion soup. Indeed, many U.S. cities and regions have a special food for everyone to enjoy.

- **a.** There is a variety of food in the United States.
- **b.** Food in the United States varies from sweet desserts to spicy stews.
- c. Different regions of the United States have their own traditional foods.
- **d.** Food in the United States is quite delicious.

PARAGRAPH 3

Why Everyone Should Try Yoga

First, it is easy to get started. Unlike other forms of exercise, yoga does not require a lot of special equipment or clothing, and it can be done almost anywhere. Next, yoga is a good form of exercise regardless of people's age or physical condition when they start out. However, most important are the benefits of yoga. It improves body strength and flexibility and is an excellent way to relieve stress. It is clear that yoga is an easy-to-do and beneficial way to get exercise.

- **a.** Yoga is a way to strengthen the body and the mind.
- **b.** Yoga is becoming popular with people of all ages.
- c. Yoga is an excellent form of exercise for several reasons.
- **d.** Yoga is an example of how getting exercise reduces stress.

PRACTICE 4 Writing Good Topic Sentences

Read each paragraph. Identify the topic and the controlling idea. Then write an appropriate topic sentence on the line.

PARAGRAPH 1

A World of Flavors

Foods from all over the world are popular in the United States.

Even small towns in the United States have at least one pizzeria and one Chinese restaurant. Every midsize town has at least one taqueria, where you can get a delicious Mexican taco or burrito. French food has always been popular, and hot dogs and hamburgers, German in origin, are found everywhere. More recently, Middle Eastern shish kebab, Japanese sushi, and English fish and chips are increasingly available in the United States. These examples show that American cuisine is actually quite international.

PARAGRAPH 2

Skipping Breakfast

Some people say that they skip breakfast because they think it will help them lose weight. Another reason people give is that they simply don't like breakfast. Others say that the reason is cultural. People in their home culture usually consume only two meals a day, and breakfast isn't traditionally one of them. The most common reason people give is lack of time. They like to stay in bed until the last minute, and then they have to rush to get to work or to school on time. To sum up, there are a variety of explanations for not eating breakfast.

PARAGRAPH 3

Grand Canyon, Grand Vacation

First of all, travelers should decide what time of year they would like to visit the Grand Canyon. It can be very cold in winter, and it sometimes snows throughout the month of May. However, summers are hot, and because the Grand Canyon is a popular tourist destination for families on vacation, it can be very crowded during the summer months. Another thing to think about is where to stay. There are hotels in and near the Grand Canyon, but they are not cheap. Some travelers prefer camping as a way of enjoying nature and saving money. Finally, visitors should consider the various ways to see the canyon. Possibilities include the lookout points along the South Rim, the Skywalk on the West Rim, or a helicopter ride. In conclusion, any trip to the Grand Canyon is sure to be fantastic, and with a little planning it can be even better.

Developing Topic Sentences

You can develop topic sentences in various ways. Suppose that you were asked to write a paragraph about the topic *friends*. *Friends* is too large a topic for a paragraph, so your first step would be to narrow *friends* to a smaller topic. One way to do this would be to use the listing technique that you learned in Chapter 1. If you made a list of every word or phrase that comes into your mind about the word *friends*, it might look like this.

	Friends
Kinds of friends	Friends from school
New friends	Casual friends
Old friends	How to make friends
Best friend	What do friends do?
Childhood friends	Fast friends forever

Then you could choose one of the items from your list, such as "What do friends do?" and make a second list while narrowing the topic a bit more.

What	Do Friends Do?
Have fun together	Protect each other
Hang out together	Depend on each other
Play sports together	Ask advice
Share secrets	Help each other
Trust each other	Have similar hobbies
Share problems	Like the same movies

After narrowing your topic, you would decide which items on your list are most important to your idea of "what friends do." Then you would write a topic sentence based on your narrowed topic and your controlling idea about it. Remember, a controlling idea should not be too specific or too general.

My close friends and I support one another in various ways.

My best friend Joe and I enjoy the same activities and share

our deepest thoughts.

TRY IT OUT!

On a separate sheet of paper, use the listing technique to think of an activity that you enjoy, such as a hobby or sport. Your list might look like this:

tavorite	Hobbies or Sports
Playing soccer	Bicycling
Taking photographs	Running track
Playing video games	Watching movies
Doing a martial art	Playing chess
Bird watching	Hiking and camping

Then write a topic sentence that includes some of the activities on your list.

Tai chi is a martial art that benefits both my mind and body. Bird watching is my favorite hobby for three reasons.

SUPPORTING SENTENCES: MAIN POINTS

After you write a topic sentence, you must provide information to support it. In supporting sentences, you present main points about the topic (for example, reasons, advantages, categories, or events in a narration) and supporting details (examples, facts, description, explanations, and definitions).

Look at these main points from the writing model on page 52. They present three key benefits of leisure time, which are then followed by examples and explanations.

MAIN POINTS

First of all, relaxation reduces stress that can lead to serious health problems.

The next benefit is creativity.

Finally, interests outside of work can lead to a positive attitude.

PRACTICE 5 Writing Main Points

Work with a partner or in a small group. Read each topic sentence and the main point provided. Then add as many main points as you can.

1. Travel by plane has several disadvantages.

	a.	Airplane travel is generally expensive.
	b.	
	c.	
	d.	
2.	Re	ading helps English language learners improve their English.
	a.	Reading English texts helps learners expand their vocabulary.
	b.	
	c.	
	d.	
3.	Сс	onsider these important factors when planning a party.
	a.	Think about the number of guests you want to invite.
	b.	
	c.	
	d.	
		(continued on next page)

4. A good friend must have two/three/four important qualities.

	a.	He or she must be able to keep secrets.
	b.	
	c.	
	d.	
5.	Av	roid stress when studying for a big test by taking the following actions.
	a.	Begin studying days ahead of time.
	b.	
	c.	
	d.	

SUPPORTING DETAILS: EXAMPLES

Examples and the explanations that accompany them are one of the easiest and most effective types of supporting details. You can use examples from your own knowledge and experience to illustrate a topic or main point. Examples are effective because they are specific and easy for readers to "see" (or visualize). They make your meaning clear and memorable.

Notice the **example signals** that are often used to introduce examples. At the beginning of a sentence, use *For example* or *For instance*, followed by a comma. In front of an example that is just a word or phrase (not an entire sentence), use the prepositional phrase *such as*.

Example Signals	Examples		
Followed by a Comma			
For example,	For example, planting a community garden is a great way to meet people and relieve stress.		
For instance,	For instance, when volunteers help children learn to read, they feel wonderful about what they have achieved.		
Not Followed by a Comma			
Such as	Individuals with hobbies, such as photography, travel, and music, develop new talents.		

PRACTICE 6

Using Example Signals

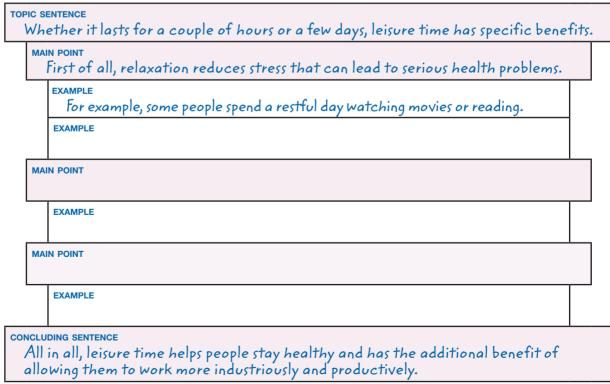
Complete the paragraph with example signals from the chart on page 62. Capitalize and punctuate them correctly. Use each signal once.

A Must-See City

London has many great tourist attractions. <u>For example</u>, most tourists stop at Westminster Abbey, a famous church, where English kings and queens are crowned and where Prince William married Catherine Middleton. Westminster Abbey is the burial place of famous people, <u>2</u>. poet Geoffrey Chaucer, scientists Isaac Newton and Charles Darwin, and actor Laurence Olivier. Tourists also like to catch a glimpse of royal life while in London. <u>3</u>. Buckingham Palace, or they can tour the Tower of London, where the British crown jewels are kept. Indeed, there are countless points of interest for travelers who visit London.

PRACTICE 7 Identifying Main Points and Examples

Reread the writing model on page 52. Find two more main points and three more examples. Copy them into the appropriate boxes on the diagram.



THE CONCLUDING SENTENCE

The concluding sentence signals the end of a paragraph and reminds the reader of the controlling idea. Here are three tips to help you write a good concluding sentence:

1. Begin with a conclusion signal. Most conclusion signals have commas after them; others do not.

CONCLUSION SIGNALS	Examples
Followed by a Comma	
All in all, In summary, In brief, To conclude, In conclusion, To summarize, Indeed, To sum up, In short,	In short, mountain climbing can range from an easy walk to a challenging trek. Indeed, many U.S. cities and regions have a special food for everyone to enjoy.
Not Followed by a Comma	
It is clear that These examples show that You can see that	It is clear that yoga is an easy-to-do, beneficial way to get exercise.

- 2. Use one of these methods to remind your reader of the topic sentence.
 - Repeat the controlling idea in the topic sentence in different words. Do not just copy the topic sentence.

TOPIC SENTENCE Some hobbies are too expensive.

CONCLUDING SENTENCE Indeed, most people simply do not have enough money for certain pastimes.

• Summarize the main points of the paragraph.

CONCLUDING SENTENCE In short, only the very wealthiest of people can afford to be serious collectors of coins, old cars, and art.

3. You may give your final thoughts, a suggestion, or a prediction in your conclusion. However, never end a paragraph by introducing a new and unrelated idea!

INCORRECT In conclusion, becoming a collector offers a great deal of enjoyment.

CORRECT In conclusion, consider the cost before beginning a new hobby.

PRACTICE 8 Identifying Effective Concluding Sentences

Read the paragraph. Circle the best concluding sentence in the list. Then write it on the lines. Be prepared to explain your choice to the class.

Getting Involved in Campus Life

Students who participate in activities outside of class receive a number of advantages. To begin with, joining a club or attending a campus event can provide a much-needed break from studying. In addition, getting involved in student activities is a good way to make new friends. This is especially important for students who are



feeling alone during their first days at a new school. Another advantage is learning new skills. For example, students who belong to a psychology club can learn more about their major and develop leadership skills that will be valuable later in life.

- a. In conclusion, students can have a lot of fun when they join campus activities.
- **b.** In conclusion, students who are involved in campus life get more out of school.
- **c.** In conclusion, students will not feel lonely if they join a club with other students.

PRACTICE 9 Writing Effective Concluding Sentences

Write an appropriate concluding sentence for each paragraph. Be sure to begin with a conclusion signal.

PARAGRAPH 1

Smart Choices in the Cafeteria

The college cafeteria is full of food that can cause weight gain, but students have choices. For example, breakfast options include fruit and yogurt instead of pastries or bagels. At lunch, it is possible to have a green salad instead of a burger and fries or a slice of pizza. An excellent dinner choice is baked chicken with vegetables rather than a large serving of spaghetti or macaroni and cheese.

PARAGRAPH 2

Children's TV for Language Learning

Watching children's programs on television is a good way to learn a foreign language. In fact, the spread of English has been helped by children's TV. First, the actors speak slowly and repeat often. Also, the vocabulary they use is not difficult. Finally, there is always a lot of action, so you know what is happening even if you don't fully understand the words.

PRACTICE 10

Putting Sentences in the Correct Order

Read the sentences from a paragraph about games. Follow the instructions:

- **1.** Find the topic sentence that has been identified with the number *1*.
- 2. Locate the concluding sentence, and write 10 next it.
- **3.** Locate three key points about the topic, and put them in order. Look for the signal words *first*, *next*, and *finally*.
- 4. Decide which examples support which main points.
- **5.** Based on the order of the main points and examples, number the sentences 2 through 9 to show their logical order.

Games People Play

- **a.** Finally, there are games for people who like the idea of being on a team and enjoy physical activity.
- **b.** For example, sudoku mentally challenges players to look for patterns with numbers.
- **_____ c.** Indeed, the wide variety of games offers something to just about everyone.
- **d.** The most obvious examples are sports such as basketball, baseball, and soccer, but party games such as charades can get quite physical as well.
- **e.** The first type of game will allow you to relax quietly but will also keep your brain active.
- _____ f. For instance, when you play checkers or chess or when you play cards with a group of friends, you are also developing personal relationships.
- **_____ g.** Next, if you prefer spending time with others, there are games with a social element.
- **h.** Other brain games such as crossword puzzles, word search puzzles, and word jumbles require language skills.
- **1 i.** Playing games is a perfect leisure time activity because games meet many different needs.
- **j.** The same is true of board games such as Monopoly and Settlers of Catan, which have been bringing people together for friendly competition for decades.



B Now copy the sentences from Part A on page 67 into the diagram in the correct order.

TOPIC SENTENCE		
Playing games is a perfect leisure time activity because games meet many		
different needs.		
MAIN POINT		
EXAMPLE		
EXAMPLE		
	_	
MAIN POINT		
EXAMPLE		
EXAMPLE		
	_	
MAIN POINT		
EXAMPLE		
EAAWIPLE		
CONCLUDING SENTENCE		

TRY IT OUT!

Choose one of the topic sentences that you wrote in the Try It Out! activity on page 60. Then use listing or freewriting to think of main points and examples. On a separate sheet of paper, make a diagram of boxes like the one in Part B and fill it in. Be sure to add a concluding sentence.



SENTENCE STRUCTURE

Good writers know how to build sentences by starting with subject-verb-object (S-V-O) combinations. They then add more information by including adjectives and adverbs within the basic S-V-O patterns.

ANALYZING THE MODEL

The model is a paragraph about adventure travel. As you read it, pay attention to the adjectives and adverbs.

Read the model. Then answer the questions.

Model

Adventure Travel

1 When it comes to vacations, do you prefer peaceful days on a sunny beach, or are you the adventurous type? 2 Adventure travel typically falls into two categories: hard and soft. 3 Hard travel is most often associated with adventure and risk. 4 This kind of trip is usually for individuals who want to challenge themselves physically. 5 Examples include scuba diving on Australia's Great Barrier Reef, cross-country skiing in Yellowstone National Park in winter, and exploring the incredible jungles of South America on a boat ride down the Amazon River. 6 Clearly, hard adventure trips are for anyone who enjoys high levels of excitement and does not mind living dangerously. 7 Soft adventure still gives travelers an opportunity to have new and exciting experiences in beautiful

locations, but it is usually less risky and more comfortable. 8 For instance, studying a language during a homestay in a foreign country is typically not as dangerous as jumping from an airplane during a skydiving vacation. 9 However, it is thrilling in its own way. 10 Soft adventure travelers also participate in activities such as hot-air ballooning and bird watching, which let them see the world in a fresh way. 11 In short, both hard and soft adventure travel provide the chance to experience the unknown.



Questions about the Model

- 1. What are three adjectives in Sentence 1?
- 2. What is the adverb in Sentence 2?
- 3. According to the paragraph, why do people like adventure travel?

ADJECTIVES AND ADVERBS IN BASIC SENTENCES

You learned four basic sentence patterns in Chapter 1. In Chapter 3, you will review and expand the patterns.

Examples	
Hard adventure travel usually presents physical challenges (for active people).	S V
Scuba diving and skydiving have a dangerous element.	
Soft adventure travelers enjoy incredible experiences but live comfortably.	S VV
Language courses and homestays (in foreign countries) teach new skills and affect travelers positively.	

Every sentence must have a subject and a verb. Some verbs also have an object.* In the examples above, the subjects are highlighted in yellow, the verbs are highlighted in green, and the objects of verbs are highlighted in pink. In Chapter 1, you also learned that sentences can have prepositional phrases. The prepositional phrases in the previous examples are in parentheses.

Subjects, objects of verbs, and objects of prepositions are often nouns, so they can be described by **adjectives**. Verbs can be described by **adverbs**. Look at the examples again.

ADJECTIVE ADJECTIVE ADJECTIVE
1. Hard adventure travel usually presents physical challenges (for active people).
ADJECTIVE
2. Scuba diving and skydiving have a dangerous element.
ADJECTIVE ADJECTIVE ADJECTIVE
3. Soft adventure travelers enjoy incredible experiences but live comfortably.
4. Language courses and homestays (in foreign countries) teach new skills ADVERB and affect travelers positively.

PRACTICE 11

Identifying Adjectives and Adverbs

- Output the subjects and double underline the verbs. Then circle the objects of verbs and put parentheses around the prepositional phrases.
 - **1.** Adventure travelers constantly look for unusual destinations (for their vacations).
 - 2. Backpackers and trekkers typically visit mountainous areas on a trip.
 - 3. Smart travelers carefully research and plan the details of their departure and arrival.
 - 4. Websites quickly provide helpful information for vacationers.
 - 5. Active travelers may sit and relax quietly for part of their trip.

^{*} Transitive verbs (v.t.) are verbs with an object. Intransitive verbs (v.i.) are verbs that do not require an object. Your English-English dictionary will indicate whether a verb is transitive or intransitive.

B Reread the sentences in Part A on page 70. There is one adjective and one adverb in each sentence. Write *adj*. above the adjective. Write *adv*. above the adverb, as shown in the example.

Adventure travelers constantly look for unusual destinations (for their vacations).

PRACTICE 12 Choosing between Adjectives and Adverbs

Read the paragraph. Then circle the correct word forms.

Savvy Travelers

(Creative) / Creatively) travelers know many (economical / economically) ways to take vacations. For example, they (specific / specifically) look for lowcost airfares. They fly (cheap / cheaply) by shopping online and comparing prices. In addition, they look (close / closely) at costs such as taxes, charges for checked luggage, and airport fees before the (final / finally) purchase of their tickets. Experienced budget travelers also make (intelligent / intelligently) decisions about where to stay. They consider all the (possible / possibly) choices, including everything from discount prices on rooms in (beautiful / beautifully) four-star hotels to camping. In short, (wise / wisely) travelers reduce the cost of their trips (significant / significantly) with several (basic / basically) strategies.

PRACTICE 13 Editing a Paragraph for Word Form Errors

Find six more errors in the use of adjectives and adverbs. Make corrections.

Foodies

Foodies love incredible meals, so they eat and drink adventurous on their vacations. In their globally travels, they enthusiastically try the local cuisine. In addition to popular restaurants with professional chefs, they visit family restaurants and bravely eat unusually foods in open-air markets. Another typically activity for food lovers is taking cooking classes. With their instructor, they shop for specially ingredients and watch demonstrations. Then they skillfully use what they have learned. True foodies usually do one final thing before the end of a trip. They careful put all of their new recipes in a safe place so that they can quick use them when they get home. Clearly, these travelers want good food both at home and on the road.

Applying Vocabulary: Using Adjectives

Before you begin your writing assignment, review what you learned about adjectives on page 53.

PRACTICE 14 Using Adjectives

- Α
- Complete the chart with adjectives. Use your dictionary as needed.

Nouns	VERBS	Adjectives	Adverbs
comfort	comfort	comfortable	comfortably
enjoyment	enjoy		enjoyably
reliability	rely		reliably
analysis	analyze		analytically
specificity	specify		specifically
negation	negate		negatively
use	use		usefully
direction	direct		directly
caution	caution		cautiously

- B Write a true sentence for each topic. In each sentence, include one of the adjectives from the chart.
 - 1. My favorite hobby

I love to sit in a comfortable chair and play online video games with my friends.

- **2.** My personality
- 3. My daily schedule
- 4. My biggest fear
- **5.** My feeling about technology
- 6. My way to solve a problem

PREPARATION FOR WRITING

In Chapters 1 and 2, you focused on prewriting, the first step in the writing process. The next step is to organize your information and ideas.

OUTLINING

To organize ideas, make an outline before you begin to write. An outline is like an architect's plan for a house. Imagine building a house without a plan. The kitchen might be far away from the dining room, or the house might not have enough windows. Having a plan not only helps you, the writer, to organize your thoughts. It also ensures that you don't leave out anything important. In Chapter 1, you made simple outlines that looked like this one.

SIMPLE PARAGRAPH OUTLINE

Ta	opic Sentence
	A. Supporting Sentence
	B. Supporting Sentence
	C. Supporting Sentence
С	oncluding Sentence

The diagrams on pages 63 and 68 were also outlines. Now you will write a detailed outline using the system of letters and numbers in the example. Notice that each group of letters (A, B, C) and numbers (1, 2, 3) is indented.

DETAILED PARAGRAPH OUTLINE

	Sentence
Α.	Main Point (reason, benefit, and so on)
	1. Supporting Detail (example, fact, description, and so on
	2. Supporting Detail
	3. Supporting Detail
B.	Main Point
	1. Supporting Detail
	2. Supporting Detail
	3. Supporting Detail
С.	Main Point
	1. Supporting Detail
	2. Supporting Detail
	3. Supporting Detail
Concl	uding Sentence

THE DETAILED OUTLINE

A student is organizing a paragraph about the connection between music and fashion. Here is her detailed outline.

Music Styles and Fashion

Topic Sentence: Different kinds of popular music affect how people dress.

- A. Punk rock is music of rebellion, and punk fashion is shocking.
 - 1. Spiked hair
 - 2. Theatrical makeup
 - 3. Safety-pin jewelry
 - 4. Ripped clothing
 - 5. Body piercing
- B. With the success of hip-hop music, clothing from African-American areas of large cities became popular.
 - 1. Baggy jeans, worn low
 - 2. Hooded sweatshirts
 - 3. Baseball caps worn backward or to the side
 - 4. Do-rags (scarves) around head
- C. The very casual clothing style of grunge musicians also influenced fashion.
 - 1. Stonewashed jeans
 - 2. Plaid flannel shirts
 - 3. Big, floppy hats or knit caps
 - 4. Long, straight hair
 - 5. Heavy boots

Concluding Sentence: You can sometimes identify musical taste by the clothes people wear.

In this detailed outline, points A, B, and C support the topic sentence. The numbered details explain each main point. Of course, outlines are usually not as regular as this model. Every outline will probably have a different number of main points and a different number of supporting details.





Outlining an Academic Paragraph

Reread the model on page 69. Then outline its main points and supporting details. Use full sentences for main points and phrases for supporting details.

Adventure Travel Topic Sentence: Adventure travel typically falls into two categories: hard and soft. A. Main Point: Hard travel is most often associated with adventure and risk. 1. Supporting Detail:	_
2. Supporting Detail:	_
B. Main Point:	_
1. Supporting Detail:	_
2. Supporting Detail:	_
Concluding Sentence: <u>In short, both hard and soft travel provide the</u> chance to experience the unknown.	-

B Read the paragraph. Then outline it on a separate sheet of paper.

Bad Drivers

There are three kinds of bad drivers you see on the streets and highways of almost any country. The first kind of bad driver has big dreams of being a Grand Prix racer. This person drives very aggressively. For example, he or she steps on the gas and roars away the second a traffic signal turns green. Driving in the passing lane and ignoring speed limits are normal for this kind of driver. The second kind of bad driver is the modern multitasker. Multitaskers include drivers such as working mothers and overworked businessmen and women. They eat a sandwich, drink a cup of coffee, talk on their cell phone, and discipline the children fighting in the back seat while speeding down the highway at 65 miles per hour. The last kind is the cautious driver. The cautious driver drives v-e-r-y slowly and carefully. For instance, he or she drives no faster than 40 miles per hour on highways and slows down to 30 on every curve. When making a turn, he or she almost comes to a full stop before inching around the corner. In conclusion, bad drivers can be speedsters, "slowsters," or just inattentive motorists, but you have to watch out for all of them!

WRITING ASSIGNMENT

You are going to write an academic paragraph about a hobby or sport that you enjoy. You will use what you have learned about the basic structure of academic paragraphs. Follow the steps in the writing process.

Prewrite

STEP 1: Prewrite to get ideas.

Use the topic that you selected for the Try It Out! activity on page 60. Reread your listing or freewriting. If you need to change your topic or develop it further, continue listing or freewriting. Gather ideas and details about your topic until you are satisfied with it. Underline or highlight the parts that you like the most.



STEP 2: Organize your ideas.

Make a detailed outline. Follow the example outline "Music Styles and Fashion" on page 74. Include your topic sentence, your supporting sentences, and your conclusion. Use your outline to guide you as you write.



STEP 3: Write the first draft.

- Write FIRST DRAFT at the top of your paper.
- Begin with a topic sentence like the one you wrote for the Try It Out! activity on page 60. Be sure it states your controlling idea.
- Include a supporting sentence for each of your main points.
- Use examples and explanations to support your main points and controlling idea. Use example signals to introduce your examples.
- Write a concluding sentence. Use a transition signal.
- Pay attention to sentence structure. Include both simple and compound sentences, and punctuate them correctly. Use adjectives and adverbs to add color and detail to your paragraph.
- Write a title. It should clearly identify your topic. For examples, look at the titles of the models in this chapter.



STEP 4: Revise and edit the draft.

- Exchange papers with a classmate and ask him or her to check your first draft using the Chapter 3 Peer Review on page 258. Then discuss the completed Peer Review and decide what changes you should make. Write a second draft.
- Use the Chapter 3 Writer's Self-Check on page 259 to check your second draft for format, content, organization, grammar, punctuation, capitalization, spelling, and sentence structure.





STEP 5: Write a new draft.

Write a new copy with your final revisions and edits. Proofread it, fix any errors, and hand it in along with your first and second drafts. Your teacher may also ask you to hand in your prewriting papers and the Peer Review and Writer's Self-Check.

SELF-ASSESSMENT

In this chapter, you learned to:

- O Identify and write topic sentences
- O Write supporting sentences to explain or prove the topic sentence
- O Identify and write concluding sentences
- O Use adjectives and adverbs in sentences and paragraphs
- O Use detailed outlines to structure paragraphs
- O Write, revise, and edit an academic paragraph about a hobby or sport

Which ones can you do well? Mark them 🧭

Which ones do you need to practice more? Mark them 🖄

EXPANSION



TIMED WRITING

As you learned in previous chapters, you need to write quickly to succeed in academic writing. For example, sometimes you must write a paragraph for a test in class, and you only have 30, 40, or 50 minutes.

In this expansion, you will write a well-organized academic paragraph in class. You will have 30 minutes. To complete the expansion in time, follow the directions.

- 1. Read the writing prompt on page 78 (or the prompt your teacher assigns) carefully. Make sure you understand the question or task. Then choose a topic for your paragraph. (2 minutes)
- **2.** Freewrite or use the listing technique to narrow your topic and gather information (main points and details) about it. Then organize your information into a detailed outline. (9 minutes)
- **3.** Write your paragraph. Be sure that it has a title, a topic sentence, supporting sentences, and a concluding sentence. It must also have transition signals. (15 minutes)
- **4.** Revise and edit your paragraph. Correct any mistakes. Check sentence structure, spelling, and punctuation. (4 minutes)
- 5. Give your paper to your teacher.

Prompt: What do you do when you want to relax? State what your favorite leisure time activity is. Why do you prefer this type of activity when you want to relax? Present main points and give details (such as examples) to explain your choice.

Writing Tip

If you're having trouble starting your answer to a test question or the question in a timed writing, try this strategy. Start with key words from the question. For example, for this prompt, you might start with the words *relax*, *enjoy*, and *leisure*. Then continue writing.

SUMMARY WRITING

A **summary** is a short statement that gives the main information without giving all the details. The ability to summarize is a useful academic writing skill. For example, in your college classes, you will need to summarize information from your textbooks. In some classes, you will also write original papers in which you summarize information from outside readings.

Reread the writing model on page 52. Then read the example of a summary.

SUMMARY

It is a good idea to have free time to do whatever we want. Time off lowers stress and helps us stay healthy. In addition, we can get new skills and a positive attitude from our hobbies and special projects. All of this helps us when we return to school or work.

As you can see, the summary (52 words) is much shorter than the original (166 words). When you do a summary, write the main points in as few words as possible.

There are three keys to writing a summary:

- 1. Include the topic sentence and the main points. Leave out unimportant details.
- 2. Use your own words as much as possible. Do not copy sentences from the original.
- **3.** Do not add any ideas that are not in the original. Do not give your opinion.

Reread the model on page 69. Then write a summary of it.

Writing Tip

When you write a summary, begin with a topic sentence. Use your own words to state the topic and what the writer says about the topic.