



Global Media Analysts

Asia Pacific North America South America UK/Europe

Media Content Analysis

Its Uses, Benefits & Best Practice Methodology

Jim R. Macnamara BA, MA, PhD*, FPRIA, FAMI, CPM

CARMA International

(Asia Pacific) Pty Ltd 1st floor, 87-97 Regent St Chippendale, NSW, 2008 Australia Facsimile: 61 2 9698 1109 Telephone: 61 2 9698 1110 E-mail: info@carma.com.au Web: www.carma.com

© Copyright 2003 Macnamara, J. R. (2003). www.masscom.com.au/book/papers/media_content.html

The power of the media

Mass media are believed to cause violence. promiscuity and contribute sexual to discrimination against women. Media advertising is used to sell products and services. News in leading media has been shown to significantly affect stock prices; lead to corporate collapses; cause falls in sales of products; result in the resignation of senior office-holders - even bring down Presidents. Further information on the effects of mass media is provided in Macnamara (2003), Mass Media Effects: A Review of 50 Years of Media Effects Research.

Sociologists have been interested in mass media content since the early 20th century, starting with Max Weber who saw media content as a means of monitoring the 'cultural temperature' of society.

Media content analysis – an overview

Media content analysis is a specialised sub-set of content analysis, a well-established research methodology. Neuendorf describes content analysis as "the primary messagecentred methodology" (Neuendorf, 2002, 9) and cites studies by Riffe and Freitag (1997) and Yale & Gilly (1988) which reported that "in the field of mass communication research, content analysis has been the fastest-growing technique over the past 20 years or so" (Neueudorf, 2002, 1).

Content analysis is used to study a broad range of 'texts' from transcripts of interviews and discussions in clinical and social research to the narrative and form of films, TV programs and the editorial and advertising content of newspapers and magazines.

Media content analysis was introduced as a systematic method to study mass media by Harold Lasswell in 1927, initially to study propaganda (Lasswell, 1927 in Newbold, et al, 2002, 79).

Media content analysis became increasingly popular as a research methodology during the 1920s and 1930s for investigating the rapidly expanding communication content of movies.

In the 1950s, media content analysis proliferated as a research methodology in mass communication studies and social sciences with the arrival of television. Media content analysis has been a primary research method for studying portrayals of violence, racism and women in television programming as well as in films.

Noted media researcher Harold Lasswell said: "... content analysis operates on the view that verbal behaviour is a form of human behaviour, that the flow of symbols is a part of the flow of events, and that the communication process is an aspect of the historical process ... content analysis is a technique which aims at describing, with optimum objectivity, precision, and generality, what is said on a given subject in a given place at a given time (Lasswell, et al, 1952, 34).

Lasswell's better known and more succinct statement which encapsulates what media content analysis is about, published in 1948, says media content analysis researches "Who says what through which channel to whom with what effect" (Shoemaker and Reese, 1996, 12).

A widely used definition of content analysis which illustrates the early focus on quantitative analysis was provided bv Berelson who described it as a "research technique for the objective, systematic and quantitative description of the manifest content of communication (Berelson, 1952, 18; Newbold, et al, 2002, 79). While it remains oft-quoted, this definition has been found wanting in several respects. First, the word 'objective' is disputed by researchers including Berger and Luckman (1996) in their classic text, The Social Construction of Reality, who point out that even the most scientific methods of social research cannot

produce totally objective results. Specifically in relation to media content, they point out that media texts are open to varied interpretations and, as such, analysis of them cannot be objective. Also, some criticise the definition as restrictive, pointing out that latent as well as manifest content can be analysed. But, mostly, the early approach to content analysis was criticised because of its focus on basic quantitative elements and an inherent assumption that quantitative factors indicated likely social impact.

Other definitions of content analysis include:

- "Content analysis is any research technique for making inferences by systematically and objectively identifying specified characteristics within text" (Stone, Dunphy, Smith & Ogilvie with credit given to Ole Holsti, 1966 5);
- In more contemporary times, Robert Weber (1990) says: "Content analysis is a research method that uses a set of procedures to make valid inferences from text" (Weber, 1990, 9);
- Arthur Berger says: "Content analysis ... is a research technique that is based on measuring the amount of something (violence, negative portrayals of women, or whatever) in a representative sampling of some mass-mediated popular form of art" (Berger, 1991, 25);
- Neuman lists content analysis as a key non-reactive research methodology (ie. non-intrusive) and describes it as: "A technique for gathering and analysing the content of text. The 'content' refers to words, meanings, pictures, symbols, ideas, themes, or any message that can be communicated. The 'text' is anything written, visual, or spoken that serves as a medium for communication" (Neuman, 1997, 272-273);
- Kimberley Neuendorf is one of the most prominent contemporary researchers using,

teaching (at Cleveland State University) and writing about media content analysis. She provides this definition: "Content analysis is a summarizing, quantitative analysis of messages that relies on the scientific method ... and is not limited as to the types of variables that may be measured of the context in which the messages are created or presented". Noteworthy about Neuendorf's definition is that she argues that media content analysis is quantitative research, not qualitative, and she strongly advocates use of scientific methods "including attention to objectivity-intersubjectivity, a priori design. reliability. validity. generalisability, replicability, and hypothesis testing" (Neuendorf, 2002, 10). Neuendorf argues that *qualitative* analysis of texts is more appropriately described and categorised as rhetorical analysis, narrative analysis, discourse analysis, structuralist or semiotic analysis, interpretative analysis or critical analysis (Neuendorf, 2002, 5-7). However, she acknowledges that "with only minor adjustment, many are appropriate for use in content analysis as well. In her benchmark text, The Content Analysis Guidebook, Neuendorf discusses an "integrative" model of content analysis (Neuendorf, 2002, 41) and notes that a range of methodologies can be used for text analysis, even though she maintains a narrow definition of content analysis;

Pamela Shoemaker is another prominent author on media content analysis. She does not fully support Neuendorf's strict interpretation of content analysis as quantitative research only. Shoemaker and Reese (1996) categorise content analysis into two traditions – the behaviourist tradition and the humanist tradition. The behaviourist approach to content analysis is primarily concerned with the effects that content produces and this approach is the one pursued by social scientists. Whereas the behaviourist approach looks forwards from media content to try to identify future

effects, the humanist approach looks backwards from media content to try to identify what is says about society and the culture producing it. Humanist scholars draw on psychoanalysis and cultural anthropology to analyse how media content such as film and television drama reveal 'truths' about a society - what Shoemaker and Reese term "the media's symbolic environment" (Shoemaker and Reese, 1996, 31-32). This dual view of the media helps explain the age-old debate over whether mass media create public opinion, attitudes and perceptions (effects) or *reflect* existing attitudes, perceptions and culture. Most researchers agree that, with limitations, mass media do both. Shoemaker and Reese say that social scientists taking a behaviourist approach rely mostly on quantitative content analysis, while humanist approaches to media content tend towards qualitative analysis. They also note that social scientists may use both types of research as discussed in the following.

Berelson suggested five main purposes of content analysis as follows:

- To describe substance characteristics of message content;
- To describe form characteristics of message content;
- To make inferences to producers of content;
- To make inferences to audiences of content;
- To predict the effects of content on audiences (Neuendorf, 2002, 52).

Carney (1971) broadly agreed with this view summarising the three main uses of content analysis as (a) descriptive; (b) hypothesis testing and (c) facilitating inference (Neuendorf, 2002, 52)

Drawing on contemporary media effects theory which holds that mass media texts are *polysemic* (ie. open to multiple interpretations by audiences) and that effects vary depending on a range of variables including education level, race, ethnicity, religion and class of audiences, as well as external factors such as the presence of oppositional discourses, Neuendorf (2002) points out that inferences cannot be made as to producers' intent or interpretation audiences' from content analysis alone. She argues that an integrated approach is required involving use of content analysis with other research such as audience However, Neuendorf studies. supports Carney's view of media content analysis as useful for 'facilitating' inference even though it cannot directly prove it and, further, Neuendorf adds that content analysis has some predictive capabilities as well as other specialist uses. Neuendorf concludes that there are four main approaches to and roles of content analysis:

- 1. Descriptive;
- 2. Inferential;
- 3. Psychometric; and
- 4. Predictive (Neuendorf, 2002, 53).

While psychometric refers to specialised medical and psychoanalytic uses of content analysis for interpreting the text of patient interviews or statements, the three other approaches are highly relevant to social sciences and cultural studies. The first and most basic role, descriptive, provides an insight into the specific messages and images in discourse and popular culture represented in mass media. The inferential and predictive roles of content analysis – even though they are 'facilitating' rather than conclusive, allow exploration of likely effects of mass media representations on audiences and on societies.

However, the reliability of media content analysis for description of mediated discourses, and particularly for drawing inferences or making predictions concerning likely effects of these mediated discourses, depends on the methodology employed.

Key methodological decisions and considerations in media content analysis are discussed in the following.

Quantitative v qualitative content analysis

Shoemaker and Reese note that media content includes a wide range of phenomena (the medium, production techniques, messages, sources quoted or referred to, context, etc) and they say that the task of content analysis is "to impose some sort of order on these phenomena in order to grasp their meaning." They continue: "Part of this ordering process consists of singling out the key features that we think are important and to which we want to pay attention. Researchers approach content in different ways, using different methodological conceptual and tools" (Shoemaker and Reese, 1996, 31).

Quantitative content analysis collects data about media content such as topics or issues, volume of mentions, 'messages' determined by key words in context (KWIC), and circulation of the media and frequency reach). (audience Ouantitative content analysis also should consider media form (eg. visual media such as television use more sophisticated semiotic systems than printed text and, thus, are generally regarded as having greater impact). Neuendorf argues: "What's important is that both content and form characteristics ought to be considered in every content analysis conducted. Form characteristics are often extremely important of content elements" mediators the (Neuendorf, 2002, 24).

While Neuendorf strongly argues that media content analysis is quantitative only. Shoemaker and Reese's categorisation of into analysis humanist content and behaviourist traditions indicates that content analysis can be undertaken using both approaches. They say: "Behavioural content analysis is not always or necessarily conducted using quantitative or numerical techniques, but the two tend to go together. Similarly, humanistic content study naturally gravitates towards qualitative analysis." Shoemaker and Reese further note: "Reducing large amounts of text to quantitative data ... does not provide a complete picture of meaning and contextual codes, since texts may contain many other forms of emphasis besides sheer repetition" (Shoemaker & Reese, 1996, 32).

Researchers who advocate analysing latent as well as manifest content as a way of understanding meanings of text integrate qualitative and quantitative message analysis. Media researchers Newbold, et al note: "The problem [with quantitative content analysis] is the extent to which the quantitative indicators are interpreted as intensity of meaning, social impact and the like. There is no simple relationship between media texts and their impact, and it would be too simplistic to base decisions in this regard on mere figures obtained from a statistical content analysis" (Newbold, et al, 2002, 80).

In simple terms, it is not valid to assume that quantitative factors such as size and frequency of media messages equate to impact. Nor is it valid to assume that these quantitative factors are the only or even the main determinants of media impact.

Neuman comments on the quantitativequalitative dichotomy in content analysis: "In content analysis, a researcher uses objective and systematic counting and recording procedures to produce a quantitative description of the symbolic content in a text" "there are qualitative but adds or interpretative versions of content analysis". Neuman notes: "Qualitative content analysis is not highly respected by most positivist researchers. Nonetheless, feminist researchers and others adopting more critical and interpretative approaches favour it" (Neuman, 1997, 273).

Newbold, et al advocate that quantitative content analysis "has not been able to capture the context within which a media text becomes meaningful" (Newbold, et al, 2002, 84). Proponents of qualitative text analysis point out that qualitative factors that have a major bearing on audience interpretation and likely effects, include:

- Prevailing perceptions of media credibility (eg. a report in a specialist scientific or medical journal which will have greater credibility than a report on the same subject in popular press);
- Context (eg. a health article published or broadcast during a disease outbreak will be read differently than at other times);
- Audience characteristics such as age, sex, race, ethnicity, education levels and socioeconomic position which will all affect 'reading' of media content.

Qualitative content analysis examines the relationship between the text and its likely audience-derived meaning, recognising that media texts are *polysemic* – ie. open to multiple different meanings to different readers – and tries to determine the likely meaning of texts to audiences. It pays attention to audience, media and contextual factors – not simply the text.

Accordingly, qualitative content analysis relies heavily on researcher 'readings' and interpretation of media texts. This intensive and time-consuming focus is one of the reasons much qualitative content analysis has involved small samples of media content and been criticised by some researchers as unscientific and unreliable.

In other words, qualitative content analysis is difficult and maybe impossible to do with scientific reliability. Quantitative content analysis can conform to the scientific method and produce reliable findings. On the other hand, qualitative analysis of texts is necessary to understand their deeper meanings and likely interpretations by audiences – surely the ultimate goal of analysing media content.

Within mass media and communication studies, most media researchers do not draw the sharp definitional distinctions that Neuendorf does between text, content and discourse analysis. Media researchers and academics such as Newbold, et al (2002), Gauntlett (2002) and Curran (2002) refer to quantitative and qualitative content analysis and most view the fields as complementary and part of a continuum of analysing texts to try to determine their likely meanings to and impact on audiences.

Hansen, et al comment: "... rather than emphasizing its alleged incompatibility with other more qualitative approaches (such as semiotics, structuralist analysis, discourse analysis) we wish to stress ... that content analysis is and should be enriched by the theoretical framework offered by other more qualitative approaches, while bringing to these a methodological rigour, prescriptions for use, and systematicity rarely found in many of the more qualitative approaches" (Hansen, et al, 1998, 91).

Shoemaker and Reese's categorisation of a humanist approach which studies media content as a reflection of society and culture, and a behaviourist approach which analyses media content with a view to its likely effects, is also useful in understanding how content analysis should be conducted. Any research exploring media content for both what influence it may have on and for how it might reflect society – ie. employing both behaviourist and humanist traditions – should use a combination of quantitative and qualitative content analysis.

It can be concluded from Hansen, et al, Shoemaker & Reese, and others cited, that a combination of quantitative and qualitative content analysis offers 'the best of both worlds' and, further, that a combination of quantitative and qualitative content analysis methodologies is necessary to fully understand the meanings and possible impacts of media texts.

It is important to note that some audience studies researchers reject altogether the view that the meaning of texts can be accessed through analysis of a text (Newbold, et al, 2002, 16). Certainly, researchers using media content analysis need to be cautious in making predictions of likely audience effects, as already noted.

However, while audience research remains a primary approach to gain direct insights into perceptions, audience it too faces methodological problems. Respondents forget where they received information from (eg. many respondents in interviews and group discussions say 'someone told me' when, in fact, they received the information through mass media). Others don't tell the truth perhaps not intentionally, but often people do not want to admit that they read some 'trash' magazine or watched daytime television. Furthermore, respondents talking directly to a researcher sometimes say what they think the researcher wants to hear (ie. interviews and even ethnographic research methods are affected by researcher intrusion). Audience studies also have their own problematic issues with sample, question construction and interpretation of responses.

One of the key benefits of media content analysis is that it is a non-intrusive research method that allows examination of a wide range of content over an extensive period to identify discourses and begin to explore their possible meanings and effects.

Human v computer coding

Media content analysis increasingly uses computer programs. Computer software is applied at two levels:

- 1. For storing data such as coding and notations by researchers, analysing data and reporting (including constructing tables, charts and graphs); and
- 2. In some cases, for automatic scanning of texts and identification and coding of words and phrases. This stage can lead to automation of the entire process of coding and analysis, or provide partial automation

with a combination of computer scanning and coding along with human notations manually entered into the program.

In the first level, texts are read and coded by humans (usually trained researchers) and computer software programs are used as tools to assist in the analysis in the same way they are used to analyse the results of surveys and other research. Programs commonly used at this level are databases for data storage; SPSS for statistical analysis; Excel for tabulation of data and calculations such as pivot tables; and Excel or graphics programs for generation of charts. Also, a range of specialist commercial media content analysis systems are used for storing, analysing and reporting media analysis data such as CARMA[®] (Computer Aided Research & Media Analysis), Precis[™], Echo[®] Research, IMPACTTM, Metrica and the Delahaye Medialink system. Most are database programs with customised data entry screens and fields created for the specialised needs of media content analysis. Many of these proprietary programs have specialised features such as inbuilt media databases providing circulation and audience statistics and audience demographic data which enriches and speeds up media content analysis.

At the second level, computer software automatically conducts either all or a large part of content analysis including scanning using OCR technology (Optical texts Character Recognition) and matching words and phrases in texts with 'dictionaries' of key words and phrases previously set up in the software program. Some programs do all coding automatically, while others allow the researcher to enter notations and comments and tag or link these to relevant articles. Software programs such as General Inquirer developed at Harvard University in the 1960s; NUD*IST; NVIVO; TextSmart by SPSS; INTEXT: TextAnalyst; TEXTPACK 7.0, CATPAC, DICTION 5.0, DIMAP and VBPro perform a variety of content analysis Mayring (2003) functions. also cites experience using two German software programs for qualitative text analysis, MAXqda (MAX Qualitative Data Analysis for Windows) and ATLASti.

A number of social researchers claim that computers are not relevant to content analysis, suggesting that it must be done manually by detailed human study (Newbold, et al, 2002, 84). This claim, per se, is Luddite, or more likelv confuses the two levels ofcomputerisation in media content analysis. Few would argue that using a computer database, spreadsheet, or a specialised program to store and analyse data entered by researchers is inconsistent with the scientific method. It is most likely that use of computers enhances accuracy of analysis.

However, Neuendorf says that "the notion of the completely 'automatic' content analysis via computer is a chimera ... The human contribution to content analysis is still paramount" (Neuendorf, 2002, 40).

Most content analysts agree with this viewpoint based on professional experience. Automated (fully computerised) content analysis makes very arbitrary associations between words and phrases. While neurolinguistic software programming and Artificial Intelligence (AI) systems in which computers are purported to 'learn' to interpret the way humans do are developing, such programs remain unreliable for subtle and sophisticated interpretational work and their analysis is simplistic. Neuman (1997) gives the example of the word 'red' and how it can be used with multiple nuances that are not visible to a computer:

"I read a book with a red cover that is real red herring. Unfortunately, its publisher drowned in red ink because the editor couldn't deal with the red tape that occurs when a book is red hot. The book has a story about a red fire truck that stops at red lights only after the leaves turn red. There is also a group of Reds who carry red flags to the little red schoolhouse. They are opposed by red-blooded rednecks who eat red meat and honour the red, white and blue ..." (Neuman, 1997, 275). Machine coding of the above text would be very unlikely to identify most of the meanings that are latent through colloquial and symbolic usages of the word 'red'.

further disadvantage of automated A computer systems for coding media content is that they result in what Neuendorf terms "black box measurement". Most software programs do not reveal the details of their measures or how they construct their scales and indexes. The researcher enters text into "a veritable black box from which output emerges" (Neuendorf, 2002, 129). This is inconsistent with the scientific method of research which requires that full information is disclosed on how results were obtained. it limits replicability as Also. other researchers cannot conduct similar studies unless they use the same software program and, even then, many of the key functions and calculations are hidden within the 'black box'

When content analysis is conducted across multiple languages and cultures, such as for global or non-western media studies, the problems of machine coding become even more marked. Most automated coding systems work with English language text only and computer translations are unreliable except for the most rudimentary applications.

However, computers can clearly support quantitative and qualitative content analysis by serving as a repository for coding data and provide powerful tools for analysing and reporting research. In addition, specialist media content analysis systems can provide access to media circulation and audience statistics to assist in analysis.

When human coding is used, the software employed for data storage and analysis is not materially significant to the research, provided a reliable program is used. The methodology is more important, as is the training of the human coders who need to conduct the analysis in accordance with strict criteria.

Quantitative content analysis methodology

Quantitative media content analysis should be conducted in accordance with 'the scientific method'. Neuendorf argues that this should involve:

Objectivity/intersubjectivity

A major goal of any scientific investigation must be to provide a description or explanation of a phenomenon in a way that avoids or minimises the biases of the investigator and, while true objectivity may not be possible, it should strive for consistency and what scholars term 1986. intersubjectivity (Babbie, 27: Lindlof, 1995 cited in Neuendorf, 2002, 11). Objectivity, or intersubjectivity, is maximised by several techniques, most notably selection of a representative sample. Sampling methods are further outlined later.

A priori design

Media content analyses often fail the test of objectivity/intersubjectivity because researchers construct the list of issues and messages being studied as they go, adding issues and messages as they find them in articles. The temptation to add issues or messages to a study in progress is great and some researchers argue strongly that they need to begin media content analysis before they can accurately identify the issues and messages contained in the content.

However, a deductive scientific approach to research design requires that "all decisions on variables, their measurement, and coding rules must be made before the observation begins" (Neuendorf, 2002, 11). An inductive approach which measures variables after they have been observed leads to major biases and invalidity in a study. In effect, it allows issues, topics and messages to be added to the list of those tracked at the whim of the researcher, and those added during a study may have been present from the outset but not observed, leading to inaccuracies in data.

Kuhn's (1970) observation in his seminal work on paradigms that the scientific requirement for deduction to be based on past research, theories and bodies of evidence is self-limited and does not foster innovation is noted. Equally, the view of some media researchers that it is difficult to identify the variables for study (issues and messages in media content analysis) before they begin analysis of media content has some basis.

However, this apparent dichotomy can be overcome. Exploratory work can and should be done before a final coding scheme is established for media content analysis to identify the issues and messages appropriate for study. Neuendorf says: "Much as a survey researcher will use focus groups or in-depth interviewing to inform his or her questionnaire construction, so may the content analyst use in-depth, often contemplative and incisive observations from the literature of critical scholars." Furthermore, Neuendorf suggests that media content analysts can "immerse himself or herself in the world of the message pool" by conducting "a qualitative scrutiny of a representative subset of the content to be examined" (Neuendorf, 2002, 102-103).

Thus, a grounded theory approach (Glaser & Strauss, 1967) can be applied to identify issues and messages appropriate for analysis through preliminary reading of existing research literature in the field and reading of a sub-sample of the media content to be studied.

In media content analysis, *a priori* design is operationalised in a Coding System. A key component of a Coding System is a comprehensive written **Code Book** or **Coding List**. This contains the list of variables (units of analysis) to be researched and provides researchers involved in the project with a consistent framework for conducting the research.

In content analysis, the primary units of analysis (variables) are messages expressed as words or phrases - eg. 'violent', 'participatory', 'funding should be increased', etc. The Coding List should establish all the messages (both positive and negative) that are relevant. In addition, the Coding List may establish certain categories of issues or topics, and may further identify names of certain sources (individuals or organisations) to be analysed in association with issues or messages.

All positive messages identified for analysis should be equally matched with their corresponding negative form, and vice versa, to ensure balance. For instance, if 'boys in schools are aggressive and violent' is analysed, the oppositional positive message 'boys in schools are not aggressive or violent or are passive and non-violent' should equally be analysed in the research. Failure to apply equal vigour to analysing oppositional messages can seriously distort and invalidate a study.

Samples of coding lists and coding forms are published on the Cleveland State University, Ohio Web site as an adjunct to *The Content Analysis Guidebook* authored by Kimberley Neuendorf (2002) and can be downloaded from (*http://academic/csuohio.edu/kneuendorf/c ontent/hcoding/patcball/html*).

As well as the specific subject-orientated issues and messages to be analysed as part of a study, a content analysis coding system should also allow coding of other key variables that determine the likely impact of a text. In specialist content analysis software programs, these variables are often built in as standard 'fields'. If not, they should be established in the Coding List. Typical variables identified by researchers as important and required for Best Practice content analysis include:

- Media weighting to allow high circulation, high rating or high influence media to be scored higher than small, less important media;
- Prominence taking account of impact factors such as page number or order in an electronic media bulletin and use of photos or visuals;
- Positioning such as headline mentions, first paragraph mentions, prominent mentions, or passing mentions and 'share of voice' in articles;
- Size of the article or length of a radio or TV segment;
- Sources including the balance of supportive and opposing sources quoted in the text and their position/credibility (eg. an official government authority or known expert is likely to be more credible than a little known unqualified source).

Intercoder reliability

A rigorous 'scientific' approach to media content analysis to gain maximum reliability requires that **two or more coders** are used – at least for a sample of content (called the reliability sub-sample). Even where a primary researcher conducts most of the research, a reliability subsample coded by a second or third coder is important to ensure that, in the words of Tinsley and Weiss, "obtained ratings are not the idiosyncratic results of one rater's subjective judgement" (Tinsley and Weiss, 1975, 359).

Neuendorf says: "There is growing acknowledgement in the research literature that the establishment of intercoder reliability is essential, a necessary criterion for valid and useful research when human coding is employed." Neuendorf adds: "This has followed a period during which many researchers were less than rigorous in their reliability assessment" (Neuendorf, 2002, 142). Reporting on an analysis of 486 content analysis studies published in Journalism and Mass Communication Quarterly from 1971 through 1995, Riffe and Freitag (1997) found that only 56% of these reported intercoder reliability figures and that most failed to report reliability variable by variable. Even as recently as 2001, a study of 200 content analyses by Synder-Duch, Bracken and Lombard found that only 69% discussed intercoder reliability and only 41% reported reliability for specific variables (Synder-Duch, Bracken & Lombard, 2001).

A number of statistical formulae have been developed for measuring intercoder reliability. Researchers argue that coding between coder pairs and multiple coders should be compared at two levels: (a) agreement and (b) co-variation (Neuendorf, 2002, 144). Agreement is a simple comparison of the level of agreement between the coders' scores and ratings. Co-variation assesses whether, when scores do vary, as they no doubt will in human coding, they go up and down together – ie. is there consistency? Bartko and Carpenter (1976) note that in clinical and psychological research, researchers report co-variation and not simple agreement, while in communication and business research simple agreement only is reported. Neuendorf, citing Tinsley and Weiss (1975), concludes: "The best situation, of course, would be one in which coded scores are shown to have both high agreement and high co-variation" (Neuendorf, 2002, 144).

Lombard, et al report that "[T]here are few accessible guidelines standard and available appropriate regarding the procedures to use to assess and report intercoder reliability, or software tools to calculate it. As a result, it seems likely that there is little consistency in how this critical element of content analysis is assessed and reported in published mass communication studies. Following а review of relevant concepts, indices, and tools, a content analysis of 200 studies utilising content analysis published in the communication literature between 1994 and 1998 is used to characterise practices in the field. The results demonstrate that mass communication researchers often fail to assess (or at least report) intercoder reliability and often rely on percent agreement, an overly liberal index. Based on the review and these results, concrete guidelines are offered regarding procedures for assessment and reporting of this important aspect of content analysis" (Lombard, et al, 2003).

The Content Analysis Guidebook (Neuendorf, 2002, 242) lists recommended statistical formulae for measuring intercoder reliability as follows:

- > Per cent agreement (basic assessment);
- ➢ Scott's pi ();
- ➢ Cohen's kappa ();
- ➤ Spearman's *rho*;
- Pearson's correlation coefficient (*r*);
- > Krippendorf's *apha*; and
- Lin's concordance correlation coefficient (r_c).

According to professional and academic content analysts, "... the reliability subsample should probably never be smaller than 50 and should rarely need to be larger than about 300" (Neuendorf, 2002, 159).

'Blind coding' should be conducted by the coders of the intercoder reliability subsample (ie. neither coder should see the coding of other coders prior to completion of the assessment) to avoid what researchers term 'demand characteristic' – a tendency of participants in a study to try to give what the primary researcher wants or to skew results to meet a desired goal.

Intercoder reliability should ideally be assessed for each of the variables studied – in the case of content analysis, for all messages and issues analysed. Thus, in analyses with a wide range of issues and messages, intercoder reliability assessment is a time-consuming and challenging process.

The relatively complex formulae for calculating reliability statistics are provided in Neuendorf (2002). Manual calculation requires familiarity with statistics and considerable time – no doubt the reason that most content analyses do little more than assess percent agreement, if that.

However, a number of software programs help automate intercoder reliability assessment, including SPSS (Statistical Package for the Social Sciences) which can assess Cohen's kappa () and Simstat from Provalis Research which can calculate a number of intercoder reliability specialist software statistics. Also. programs have been and are being developed for this purpose including Popping's (1984)AGREE and Krippendorf's alpha 3.12a, although the latter is a beta (test) program and not available widely (Lombard, Synder-Duch and Campanella Bracken, 2004). A US company, SkyMeg Software, in academics consultation with from Cleveland State University, has developed (Program for Reliability PRAM Assessment of Multiple Coders) which can calculate reliability statistics for each of the formulae recommended. PRAM is still in development and an academic version Alpha release 0.4.4 available as at January 2004 was found to contain some minor 'bugs' and 'clunky' features. However, release notes on the program state that all coefficients have been tested and verified by Dr Neuendorf's students at Cleveland state University. The program, which analyses coding data exported to Microsoft Excel[®] spreadsheets, provides reliability statistics for each variable assessed on a scale of 0 - 1 where one is 100% agreement or co-variation (SkyMeg Software, 2003).

Neuendorf says that "most basic textbooks on research methods in the social sciences do not offer a specific criterion or cut-off figure and those that do report a criterion vary somewhat in their recommendations" (Neuendorf, 2002. 143). However, Neuendorf cites Ellis (1994) as offering a "widely accepted rule of thumb". Ellis states that correlation coefficients exceeding 0.75 to 0.80 indicate high reliability (Ellis, 1994, 91). Frey, Botan and Kreps (2000) declare 70% agreement (0.70) is considered reliable. Popping (1988) suggests 0.80 or greater is required for Cohen's kappa which he cites as the optimal (ie. strictest) measure, while Banerjee, et al (1999) propose that a 0.75 score for Cohen's kappa indicates excellent agreement beyond chance.

Riffe, Lacy and Fico (1998), without specifying the type of reliability coefficient, recommend high standards and report that content analysis studies typically report reliability in the 0.80 to 0.90 range.

Neuendorf notes that it is clear from work on reliability of content analysis that reliability coefficients of 0.90 or greater are acceptable to all and 0.80 is acceptable in most situations. Furthermore, Neuendorf notes that the 'beyond chance' statistics such as Scott's *pi* and Cohen's *kappa* are afforded a more liberal criterion (ie. these are the most rigorous reliability assessments and slightly lower scores for these can be acceptable).

A further principle of sound research is that agreement and co-variation rates between coders, along with details of the intercoder reliability sample, are reported in the research (Snyder-Duch, et al, 2001; Neuendorf, 2002). Such data should be appended to a content analysis report, along with the Code Book/Coding list and details of methodology used. Strategies to maximise agreement and covariation and, if necessary, address low agreement or high variation between coders are:

- 1. Pre-coding training to familarise all coders with variables such as issues and messages for analysis and guidelines for classifications and coding;
- 2. Pilot coding (doing a test first);
- 3. Review of the Code Book/List to ensure descriptions and instructions are clear, and revise to provide better defined categories and criteria if required;
- 4. Retraining if required.

Validity

Validity of content analysis is achieved through thoroughly understanding the research objectives; preliminary reading of a sub-set of relevant content (what Neuendorf calls 'immersion in the message pool'); and careful selection of the sample of media content to be analysed. (See 'Media content sample')

Generalisability

Generalisability refers to the extent to which research findings can be applied to and taken as a measure of the target population generally (in the case of content analysis, the target population is the total media message pool). mass Generalisability is largely determined by of representative selection а and sufficiently large sample, as well as the overall thoroughness of the methodology. (See 'Media content sample')

Replicability

Replicability, the ability and degree of difficulty otherwise for or other researchers to replicate the research to confirm or challenge the results, is a key criteria for all scientific research. Replicability is determined by open disclosure of full information on research methodology and procedures. In the case

of media content analysis, this should include the Code Book/Coding List; coding guidelines and instructions issued to coders; method of coding used in the case of human coding; details of any software programs used; and all data supporting conclusions. As Neuman notes, a researcher undertaking content analysis "carefully designs and documents procedures for coding to make replication possible" (Neuman, 1997, 274).

Media content sample

Sampling for media content analysis comprises three steps, Newbold, et al (2002, 80-81) propose:

- 1. Selection of media forms (ie. newspapers, magazines, radio, TV, film, etc) and genre (news, current affairs, drama, soap opera, documentary, etc);
- 2. Selection of issues or dates (the period); and
- 3. Sampling of relevant content from within those media.

The simplest form of selecting content for analysis is a *census* – ie. selection of all units in the sampling frame. This provides the greatest possible representation. However, a census may not be possible in some cases eg. where a very large volume of media coverage has to be analysed such as a study over many months or years. In such cases, a sample of media content may be selected. Sampling needs to be conducted in an objective way, ensuring reliability is maintained. Typical methods of sampling for media content analysis include:

- Systematic random (selecting every nth unit from the total population of articles or advertisements/commercials for study);
- Purposive such as selecting all articles from key media (and not from less important media. This is valid provided

there is some basis for the selection criteria applied);

- Quota such as selecting a proportion of articles from each of several regions or areas (either geographic, demographic, psychographic, or subject category);
- Stratified composite samples constructed by randomly selecting units for analysis (articles or ads) from certain days or weeks over a period.

Riffe, Lacy & Fico (1998), Riffe, Lacy & Drager (1996) and Riffe, Lacy, Nagovan and Burkum (1996) have identified the most accurate sampling methods for analysing weekday TV news and media publications over a period and report that stratification by month or week provides the optimum result.

Editorial or advertising media content can be collected in a number of ways including:

- Reading and manually clipping relevant items from newspapers and magazines and taping electronic media broadcasts;
- Subscribing to a media monitoring service;
- Downloading items from online media sites. However, it should be noted that online editions often do not contain all printed and broadcast content – eg. special supplements and sections are often not published online;
- Online news services such as Factiva, Lexis-Nexis and Dow Jones. It should be noted that these services often provide a narrow sample of media content, usually from major newspapers only and content is skewed towards business and finance.

Two methods are used for recording coding: (a) electronic into a computer system and (b) 'paper coding'. In modern computerised content analysis systems, the Coding List is usually contained in software menus or screens and coding data may be entered directly into a computer system. However, many coders still prefer 'paper coding' (ie. writing coding on to the articles or transcripts or recording coding on a coding form attached to the text. Some content analysts record coding on 'Post it' notes attached to articles. While convenient, these can become dislodged, resulting in loss of data and are, therefore, discouraged. 'Paper coding' data may later be entered into a computer system for analysis.

During coding, issues and messages are identified by either, or a combination of (a) word-matching (ie. an exact match), and (b) presence of acceptable synonyms or similar phrases. Acceptable synonyms or similar phrases should be identified in guidelines provided to coders attached to or as part of the Coding List. For example, if 'participatory' is a message for analysis, acceptable synonyms could be 'joins in activities', 'works with others', 'takes part' and 'engages'. The more comprehensive the Coding List and guidelines to coders, the more objective and reliable the analysis will be. Coding guidelines should be strictly followed.

Reading and coding for content analysis is a time-intensive process and produces a veritable 'data mountain'. However, 'coding' allows key data about media articles and programs rather than the full text to be entered into a computer database, providing data reduction and, when a scientific method has been employed, quantitative analysis can be carried out using computer-aided statistical and reporting tools.

Qualitative content analysis

Qualitative content analysis can, to some extent, be incorporated within or conducted simultaneously with quantitative content analysis. For instance, positive and negative words and phrases can be analysed to identify the tone of text. Also, analysts can record notations during coding in relation to contextual factors. However, in many cases, in-depth analysis of selected content using qualitative research methods is required to fully understand the potential meanings (manifest and latent) for audiences and likely effects of texts.

The precise methodology best used for qualitative message or text analysis is poorly defined. McKee notes that "we have a very odd lacuna at the heart of cultural studies of the media. Textual analysis is the central methodology, and yet we do not have a straightforward published guide as to what it is and how we do it". He explains this as partly "the ambivalence of cultural studies disciplinarity practitioners towards and institutionalisation [which] lead (sic) to an odd interpretation of our axioms that knowledge is power, that discourses define reality and that there is no such thing as 'objective' knowledge. We know that every methodology is partial, producing particular kinds of information. Linked with an antidisplinarian trend, this seems to have led us to refuse to think seriously about our own methodologies. Instead, we tend towards a of 'transgressive' methodological kind approach, where we do whatever takes our fancy". He adds "we insist that the specificity of any methodology must be investigated to reveal the limits to the kinds of knowledge it can produce, and yet our own central methodology is woefully under investigated, and still largely intuitive" (McKee, 2004).

Despite this lack of specific guidelines for qualitative text analysis, research procedures for qualitative text and message analysis are informed by the work of Robson (1993); Patton (1990 & 2002); Silverman (1993); Denzin & Lincoln (1994); Hijams (1996) and Mayring 2000 and 2003) and these can be drawn on to frame a study with reasonable chances of reliability and validity.

Qualitative message analysis methods applicable to analysis of media content include text analysis, narrative analysis, rhetorical analysis, discourse analysis, interpretative analysis and semiotic analysis, as well as some of the techniques such as critical analysis used in literary studies, according to Hijams (1996).

Within the broad hermeneutic tradition concerned with text analysis, there are two particularly main strands relevant to qualitative content analysis. The first. narratology, focuses on the narrative or storytelling within a text with emphasis on meaning that may be produced by its structure and choice of words. The second draws on semiotics and focuses attention on signs and sign systems in texts and how readers might interpret (decode) those signs (Newbold, et al, 2002, 84).

Semiotics has different approaches, description of which is outside the scope of this paper other than a broad recognition of essential elements that should be applied in qualitative analysis. Two main streams of semiotics, sometimes referred to as semiology and semiotics, have evolved from the work of Swiss linguist Ferdinand de Saussure and Charles Peirce American Sanders respectively.

While quantitative content analysis has its complexities and requires considerable statistical rigor to comply with the requirements of scientific research as outlined earlier in this chapter, the coding task is predominantly "one of clerical recording", Potter and Levine-Donnerstein (1999, 265) point out. In comparison, they note "objectivity is a much tougher criterion to achieve with latent than with manifest variables" as studied in qualitative content analysis. Newbold, et al warn: "The logic of deconstructing latent meanings, and privileging them over the more obvious 'manifest' ones, is questionable, for the audience may not see this latest dimension; the analysis may be longer than the text. The task is time-consuming, and often tells us what we already know in a language we don't understand". They go further referring to semiology, the tradition of semiotics based on theories developed by de Saussure in the

following terms: "The scientific validity of semiology is questionable – in comparison with traditional positivistic science, at least – for it is not replicable (it is impossible to repeat with exactly the same results). It is not easy to show that semiology examines the subject it sets out to study ...". However, like others, Newbold, et al, acknowledge that there are advantages of using semiology as a tool. "It exposes the ideological, latent meaning behind the surface of texts, allowing us to grasp the power relations within them" (Newbold, et al, 2002, 249).

The essential concepts of semiotics and semiology are that words and images are signs that 'stand for' or 'signify' something else beyond their obvious manifest meaning and relate to one another to form codes or code systems – collectives of signs that produce certain meanings (Selby and Cowdery, 1995, 47; Newbold, et al, 2002, 87).

Early semiotics took a structuralist approach, seeing the meaning of signs as largely fixed and interpreted according to a system, whereas later post-structuralist influenced semiotics theory saw signs as interpreted by audiences – often differently to the intentions of the author and differently between audiences.

Klaus Bruhn Jensen brought together what he terms an integrated social semiotics theory of mass communication which draws on structuralist semiotic research as well as more modern post-structuralist theories of active audience participation in interpretation of mediated meanings (Jensen, 1995). In other words, elements of both de Saussure influenced semiology and Peirce influenced semiotics can be applied and each has something to offer to a comprehensive study of mass media content.

Newbold, et all observe: "So in studying media texts ... we can use these ideas as they can provide a way of assessing the meaning production in a text" (Newbold, et al, 2002, 87). They cite Van Zoonen (1994) who explains that semiotic analysis of a media text can begin by identifying the signs in the text and their dominant characteristics. Then, citing Selby and Cowdery (1995, 58), they say "these signs can be analysed as a result of selection and combination" (Newbold, et al, 2002, 87).

Images such as photographs and icons are key signs. For instance, a photograph of a man holding a baby suggests fatherhood, family commitment and, depending on how it is composed, gentleness and caring. For instance, a photograph may contains several signs such as the man cradling the baby's head in his hand and or gazing at the baby with a kind and caring expression (signifying love and protection), or holding the baby with outstretched arms away from his body and peering quizzically at the infant (signifying confusion and aversion). Road signs and international symbols such as \$ representing dollar or money, \mathbb{C} for copyright and \otimes for 'No' (as in No Entry or No Smoking) are examples of icons and symbols that signify meanings beyond themselves. Similarly, audiences routinely interpret the sign + as denoting the mathematical function of addition and \times as multiplication, while the slightly different **†** is symbolic of the cross on which Christ was crucified and today indicates a church or Christian artefact.

In terms of language, Campbell and Pennebaker (2003, 60-65) and others identify pronouns as key signifiers of meaning in texts and a focus of qualitative text analysis. Campbell and Pennebaker investigated the relationship between linguistic style and physical health using latent semantic analysis to analyse writing samples provided by students and prison inmates. The participants also gave permission for tracking of their illness-related visits to the student-health centre or the prison infirmary. Campbell and Pennebaker reported that change in the frequency with which participants used pronouns (eg., I, me, he, she) is the linguistic feature that best predicts improvement in

physical health. The data did not show that pronoun use rises or falls as health improves; rather, flexibility in pronoun use is associated with improved physical health. Over-use of personal pronouns such as I, me and my can also indicate self-centredness and egotism.

Other key text elements commonly studied in qualitative content analysis are:

- Adjectives used in descriptions (positive and negative) which give strong indications of a speaker's and writer's attitude (eg. it was a 'disgusting' thing to do);
- Whether verbs are active or passive voice;
- Viewpoint of the narrator (ie. first person, second person, third person, etc);
- Tonal qualities such as aggressiveness, sarcasm, flippancy, emotional language, etc;
- Binaries established in texts and how these are positioned and used;
- Visual imagery in text;
- Metaphors and similes used; and
- Context factors such as the position and credibility of spokespersons or sources quoted which affects meaning taken from the text (eg. if one message is presented by a high profile expert it will generally outweigh a non-expert opinion).

Mayring (2000) developed a number of procedures for qualitative text analysis, among which he says two are central: inductive category development and deductive category application (Mayring, 2000).

Inductive category development formulates a criterion of definition derived from theoretical background and the research question which determines the aspects of the textual material taken into account.

Deductive category application "works with prior formulated theoretically derived aspects of analysis, bringing them in connection with the text. The qualitative step of analysis consists in a methodological controlled assignment of the category to the passage of text" (Mayring, 2003).

Mayring's procedures bring some systematic steps to qualitative text analysis. His method involves *a priori* design of categories – they cannot be created as the analyst goes along. And, importantly, this method requires matching of a category to a passage of text; not matching of text to a category. By starting with pre-determined categories, which by their nature are specific, this increases the systematicity of qualitative analysis.

Intercoder reliability assessment should used with qualitative analysis to assist reliability and validity, Mayring recommends, although he notes that more flexible measures need to be applied. His studies maximised reliability and validity by using "only trained members of the project team" and he reduced the standard of coder agreement stating that Cohen's *kappa ()* of 0.7 would be sufficient (Mayring, 2003).

Mayring also notes that several computer programs have been developed for qualitative analysis, but he stresses that these are to "support (not replace) steps of text interpretation" (Mayring, 2003). He reported experience using MAXqda (MAX Qualitative Data Analysis for Windows) (dressing&pehl GbR & Verbi GmbH, 2004).

Sample for qualitative analysis

Sampling for qualitative analysis is not required to meet the statistically valid formulae of quantitative analysis. Nevertheless. sampling for in-depth qualitative study should not be simply drawn at the researcher's whim, and even random methods may not yield useful data, as the purpose of qualitative research is to investigate certain issues or themes in detail. Random or even representative methods of sampling may not capture the issues or themes which are the subject of qualitative analysis. Miles and Huberman (1994) argue that sampling strategies for qualitative

researcher should be driven by a conceptual question, not by concern for "representativeness" (Miles & Huberman, 1994, 29). They suggest instead, three techniques which can be used together to yield rich results in qualitative analysis:

- 1. Selecting apparently "typical" or "representative" examples;
- 2. Selecting "negative" or "disconfirming" examples; and
- 3. Selecting "exceptional" or "discrepant" examples (Miles & Huberman, 1994, 34).

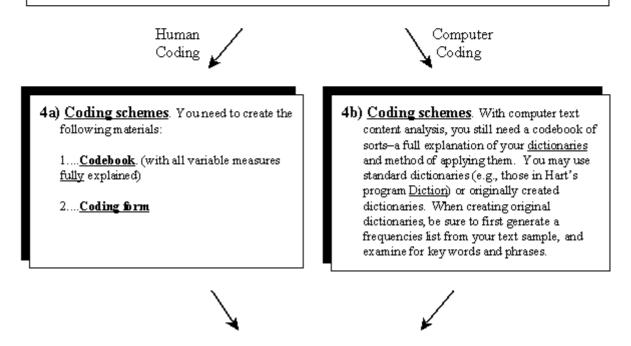
By choosing a combination of "typical", "negative" and "exceptional" examples for study, qualitative analysis can explore the boundaries of the data field and identify the range of views including discordant ones and extremes in various directions, as well as the typical. Quantitative research has the benefit of yielding empirical data that is generalisable and representative with a high probability but, in a sense, it 'dumbs down' research findings to the average or median position on each issue. Qualitative analysis using the sampling approach identified by Miles and Huberman, allows exploration of discourse at various points within the range and examination of specific issues, sources or messages.

An overview of the processes of content analysis by Kimberley Neuendorf (2002) is provided in Figure 1.

Further authoritative sources are listed under 'References'. In particular, Neuendorf (2002); Shoemaker & Reese (1996) and Newbold, et al (2002 provide informative texts.

Media Content Analysis Flowchart

- <u>Theory and rationale</u>. <u>What</u> content will be examined, and <u>why</u>? Are there certain <u>theories</u> or perspectives that indicate that this particular message content is important to study? (e.g., Studies on violent television have shown that children may be affected; hence, we analyze the amount and type of aggression shown on TV.) Library work is needed here. Will you be using an integrative model, linking content analysis with other data to show relationships with source or receiver characteristics? Do you have research questions? <u>Hypotheses</u>?
- 2) <u>Conceptualization decisions</u>. (Remember, you are the boss! There is no one right way). What <u>variables</u> will be used in the study, and how do you define them <u>conceptually</u>? You may want to screen some examples of the content you're going to analyze, in order to make sure you've covered everything you want.
- 3) Operationalization measures. Your measures should match your conceptualizations (this is called internal validity). What unit of data collection will you use? You may have more than one unit (e.g., a by-utterance coding scheme and a by-speaker coding scheme). Are the variables measured well (i.e., at a high level of measurement, with categories that are exhaustive and mutually exclusive)? An "a priori" coding scheme describing all measures must be created. Both face validity and content validity may also be assessed at this point.



Continued over:

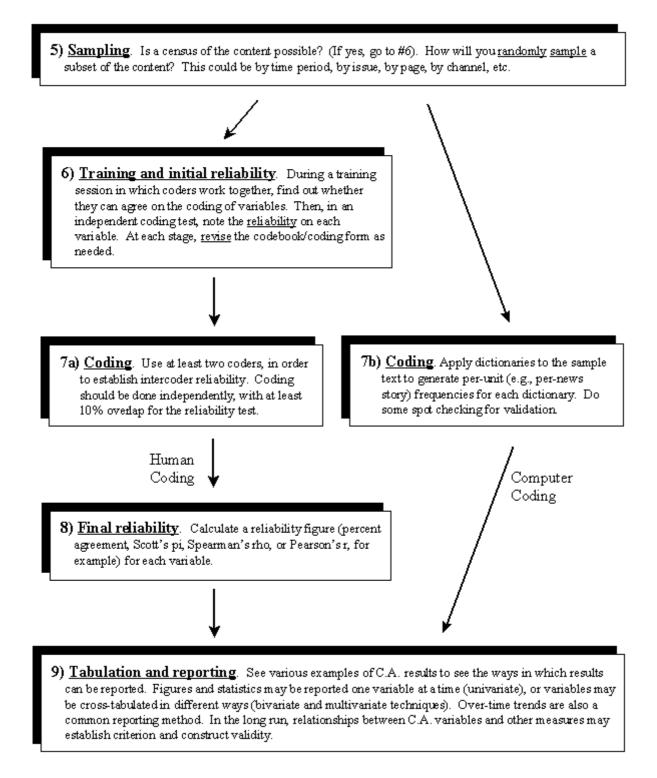


Figure 1. A Flowchart for the Typical Process of Content Analysis Research. Neuendorf, Kimberly, A. (2002). The Content Analysis Guidebook. Thousand Oaks, California: Sage Publications.

Commercial Media Analysis

Commercially, media content analysis has a number of uses and offers significant benefits to companies, organisations, government agencies and political parties – particularly those which receive wide media coverage.

In practical terms, organisations receiving a small amount of publicity can review media coverage using personal observation. But, when multinational companies and large organisations receive hundreds or even thousands of mentions in mass media, often in a number of countries and in multiple languages, simple observation cannot provide reliable understanding of likely outcomes and effects.

Media content analysis is increasingly used commercially because of the two key roles of the mass media.

Mass media – the world's most powerful communication channel

Research studies show that the media have a major impact on public awareness, perceptions and behaviour such as buying decisions and voting. CEOs, marketing heads and PR professionals know that the media are key drivers affecting their brand and corporate image, their marketing, and the success of communication campaigns. It is because of this influence that mass media are used for advertising products and services.

However, *editorial* media content also influences readers, viewers and listeners – sometimes even more than advertising. But unlike advertising, editorial is independent. It may be critical, promote competitors, or raise issues impacting an organisation. And mass media are also increasingly global. Reports from far corners of the world can impact a share price, a brand or reputation.

Mass media – one of the world's largest databases

As well as *influencing* public opinion, the media *reflect* opinion and perceptions through reportage of what other people, companies and organisations are saying and doing.

Furthermore, the media report issues and trends, often 'breaking' news and setting or framing the agenda of public debate.

Media analysis therefore provides two important functions:

- 1. **Evaluation** to measure effectiveness of an organisation's communication (PR) to and through the media including audience reach; messages communicated; 'share of voice'; and benchmarking its profile against competitors or in its sector;
- 2. **Strategic insight** and intelligence through issues tracking (environmental scanning), competitor analysis and trend identification.

Figure 2 provides an overview of the four roles and uses of media content analysis for both evaluative and formative (strategic planning) research purposes.

* Jim Macnamara has spent 25 years working in and with the media as a journalist, public relations practitioner and media researcher. He holds a BA in journalism, media studies & literary studies; an MA by research in media studies; and is completing a PhD in media research in 2005. He is the author of nine books on the media, and communication public relations and numerous papers published in professional journals including Asia Pacific Public Relations Journal; Strategic Communication Measurement in the US; and the Journal of Communication Management in London. He is CEO of the Asia Pacific office of media analysis firm, CARMA International.

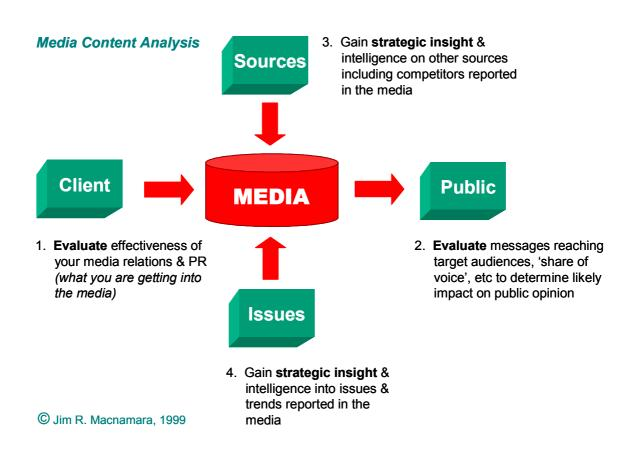


Figure 2. The Four Roles of Media Content Analysis

References

- Banerjee, M., Capozzoli, M., McSweeney, L., & Sinha, D. (1999). Beyond kappa: A review of interrater agreement measures. *Canadian Journal of Statistics*, 27 (1), 3-23.
- Bartko, J. J., & Carpenter, W. T., Jr. (1976). On the methods and theory of reliability. *Journal of Nervous and Mental Disease*, *163*, 307-317.
- Berelson, B. (1952). *Content analysis in communication research*. New York: Hafner.
- Berger, A. A. (1991). *Media research techniques*. Newbury Park, CA: Sage.
- Berger, A.A. (1996). Narratives in popular culture, media and everyday Life. London: Sage
- Berger, P. and Luckmann, T. (1967). *The social construction of reality*. New York: Doubleday Anchor.
- Campbell, R. S., & Pennebaker, J. W. (2003). The secret life of pronouns: flexibility in writing style and physical health. *Psychological Science* 14, No. 1, 60-65. Retrieved July 19, 2004, from <u>http://jerz.setonhill.edu/weblog/permalink.jsp?id</u> =885.

Curran, J. (2002). *Media and power*. London: Routledge.

- Denzin, N. & Lincoln, Y. (Eds.). (1994). *Handbook of qualitative research*. Thousand Oaks, California: Sage Publications.
- Dressing&pehl GbR & Verbi GmbH. (2004). MAXqda. [Computer Software]. Retrieved July 19, 2004, from <u>http://www.winmax.de</u>.
- Ellis, L. (1994). *Research methods in the social sciences*. Madison, WI: WCB Brown & Benchmark.
- Frey, L. R., Botan, C. H., & Kreps, G. L. (2000). *Investigating communication: an introduction to research methods* (2nd ed.). Boston: Allyn & Bacon.
- Gauntlett, D. (2002). *Media, gender & identity*. London: Routledge.
- Glaser, B. G., & Strauss, A. L. (1967). *The discovery of grounded theory*. Chicago: Aldane.
- Hansen, A., Cottle, S., Negrine, R. & Newbold, C. (1998). *Mass communication research methods*. London: Macmillan.
- Hijams, E. (1996). The logic of qualitative media content analysis: a typology. *Communications*, 21, 93-109.

- Jensen, K. B. (1995). *The Social Semiotics of Mass Communication*. London: Sage Publications.
- Kuhn, T. S. (1970). *The Structure of Scientific Revolutions* (2nd ed.). University of Chicago Press.
- Lasswell, H. D., Lerner, D., & Pool, I. de Sola. (1952). *The comparative study of symbol: an introduction*. Stanford University Press, Hoover Institute and Library on War, Revolution and Peace.
- Lombard, M., Synder-Duch, J., & Bracken, C. C. (2003). Content analysis in mass communication: assessment and reporting of intercoder reliability. *Human Communication Research*, 29, 469-472.
- Lombard, M., Snyder-Duch, J., & Bracken, C. C. (2004). Practical resources for assessing and reporting intercoder reliability in content analysis research projects. Retrieved April 28, 2004, from <u>www.temple.edu/mmc/reliability</u>.
- Mayring, P. (2000). *Qualitative inhaltsanalyse. Grundlagen und Techniken* (7th edition). Weinheim: Psychologie Verlags Union. (Original work published 1983)
- Mayring, P. (2003). Qualitative content analysis. Forum Qualitative Sozialforschung/Forum Social Research. Online journal, 1, (2). Retrieved December 18, 2003, from <u>http://qualitative-research.net/fqs/fqs-e/2-</u>00inhalt-e.htm.
- McKee, A. (2004). A beginner's guide to textual analysis. Retrieved April 13, 2004, from <u>http://www/enhancetv.com.au/articles/article3_1</u>.<u>htm</u>.
- Miles, M. & Huberman, M. (1994). *Qualitative data analysis*. California: Sage.
- Neuendorf, K. A. (2002). *The Content Analysis Guidebook*, Thousand Oaks, CA: Sage Publications.
- Neuman, W. L. (1997). Social research methods: qualitative and quantitative approaches. Needham Heights, MA: Allyn & Bacon.
- Newbold, C., Boyd-Barrett, O. & Van Den Bulck, H. (2002). *The media book*. London: Arnold (Hodder Headline).
- Patton, M. (1990). *Qualitative evaluation and research methods*. (2nd ed.). Newbury Park: Sage Publications.
- Patton, M. (2002). *Qualitative evaluation and research methods*. (3rd ed.). Newbury Park: Sage Publications.
- Popping, R. (1984). AGREE, a package for computing nominal scale agreement.

Computational Statistics and Data Analysis, 2, 182-185.

- Popping, R. (1988). On agreement indices for nominal data. In W. E. Saris & I. N. Gallhofer (Eds.), Sociometric research: Volume 1, data collection and scaling (pp. 90-105). New York: St Martin's.
- Potter, W. J., & Levine-Donnerstein, D. (1999). Rethinking validity and reliability in content analysis. *Journal of Applied Communication Research*, No. 27.
- Riffe, D., Lacy, S., & Drager, M. W. (1996). Sample size in content analysis of weekly news magazines. *Journalism and Mass Communication Quarterly*, 73, 635-644.
- Riffe, D., Lacy, S., Nagovan, J. & Burkum, L. (1996). The effectiveness of simple and stratified random sampling in broadcast news content analysis. *Journalism and Mass Communication Quarterly*, 73, 159-168.
- Riffe, D., & Freitag, A. (1997). A content analysis of content analyses: twenty-five years of *Journalism Quarterly. Journalism and Mass communication Quarterly*, 74, 873-882.
- Riffe, D., Lacy, S., & Fico, F. G. (1998). Analysing media messages: Using quantitative content analysis in research. Mahwah, NJ: Erlbaum.
- Robson, C. (1993). Real world research: a resource for social scientists and practitioner-researchers. Oxford: Blackwell.
- Selby, K. & Cowdery, R. (1995). *How to study television*. Basingstoke: Macmillan.
- Shoemaker, P. J. and Reese, S. D. (1996). Mediating the message: theories of influences on mass media content. White Plains, NY: Longman.
- Silverman, D. (1993). *Interpreting qualitative data: methods for analysing talk, text and interaction*. London: Sage.
- SkyMeg Software. (2004). Program for Reliability Assessment of Multiple Coders'. Alpha release 0.4.4. [Computer Software]. Retrieved January 7, 2004, from http://www.geocities.com/skymegsoftware/pram

http://www.geocities.com/skymegsoftware/pram/ /html.

- Synder-Duch, J., Bracken, C. C, & Lombard, M. (2001). Content analysis in communication: assessment and reporting of intercoder reliability. Presentation to the International Communication Association, Washington, DC, May.
- Stone, P. J., Dunphy, D. C., Smith, M. S, & Ogilvie, D. M. (with credit given to Dr Ole Holsti. (1966). *The general inquirer: a computer*

approach to content analysis. Cambridge: MIT Press.

- Tinsley, H. E., & Weiss, D. J. (1975). Interrater reliability and agreement of subject judgements. *Journal of Counseling Psychology*, 22.
- Van Zoonen, L. (1994). *Feminist media studies*. London: Sage.
- Weber, R. P. (1990). *Basic content analysis* (2nd ed.). Newbury Park, CA: Sage.
- Windschuttle, K. (1998). Cultural studies versus journalism. In M. Breen (Ed.), *Journalism*

theory and practice (pp. 17-36). Sydney: Macleay Press.

- Windschuttle, K. (2000). The poverty of cultural studies. *Journalism Studies*, (UK), 1, 1. February. Retrieved April, 20 2004, from <u>http://www.sydneyline.com/Poverty%20ofMedi</u> <u>aTheory.htm</u>.
- Yale, L., & Gilly, M. C. (1988). Trends in advertising research: a look at the content of marketing-orientated journals from 1976 to 1985. *Journal of Advertising*, 17 (1), 12-22.